# Revolutionizing Retail and Hospitality:

Construction's Role in the Tech-Driven Future

**Greg Buzek** 

President – IHL Group greg@ihlservices.com



# **US Spend on WWII (in today's dollars)**

- > 151 Aircraft Carriers
- 350 Destroyers and Major Combat Ships
- > 297,000 planes
- Salaries for 16.5m men and women

**Total spend ~ \$4.2 trillion** 

**US Pandemic Spend > \$5 trillion About \$2.1t went to Retail** 



#### 2021 & 2022 Sales Growth - A Reference Point

Source: Government Reports, IHL Group



US Retail Sales Growth

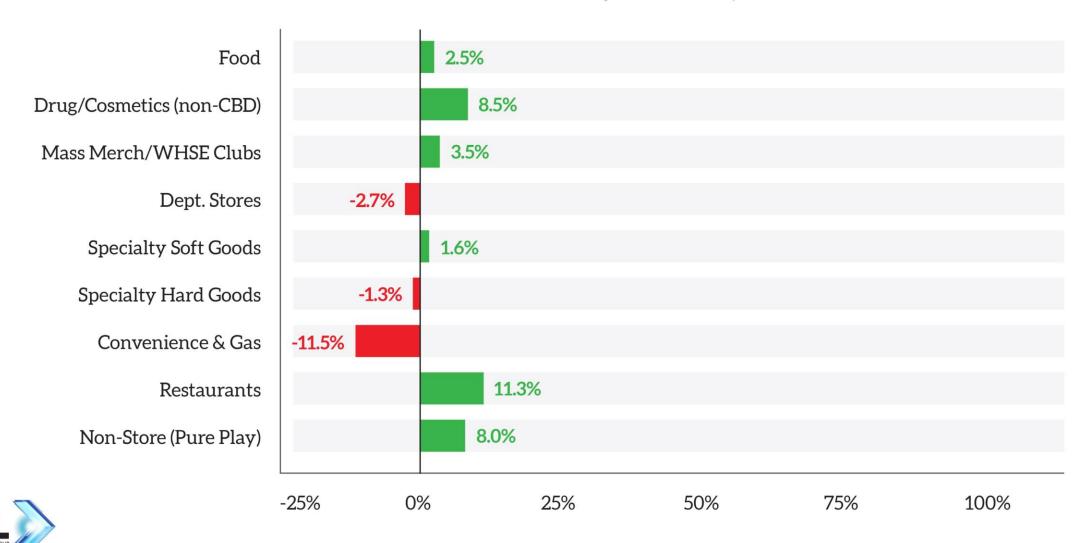
Total Retail Sales of India (2021) + UK (2022)



## Retail Store Sales by Segment

#### PERCENT CHANGE (YTD - DEC 2023) - TOTAL RETAIL SALES INCREASED 3.1% FOR YEAR

Source: U.S. Census - Retail Monthly Trade / IHL Group

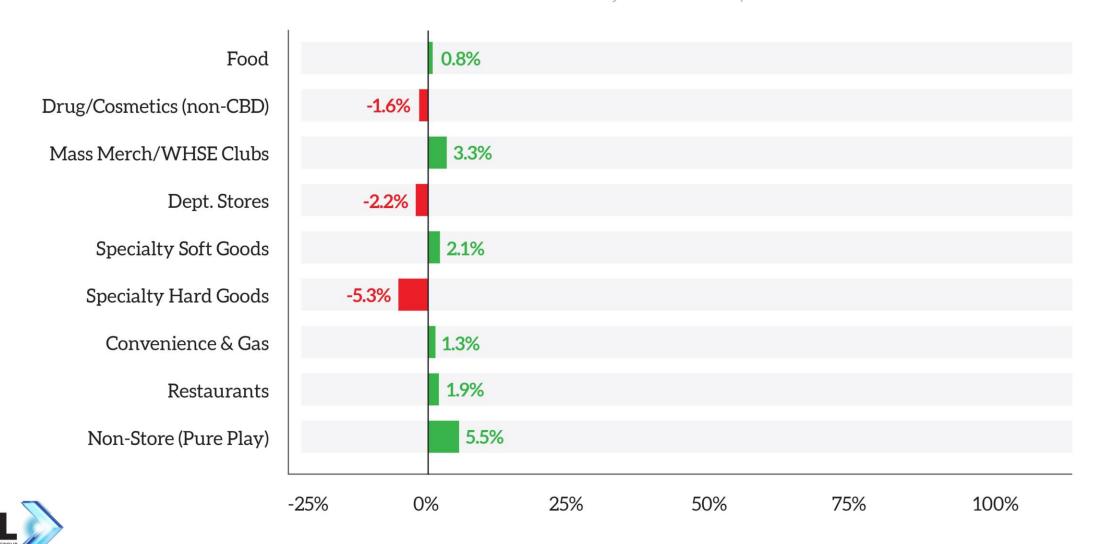


HARD DATA, SMART DECISIONS

## Retail Store Sales by Segment

#### PERCENT CHANGE (YTD - JUNE 2024) - INFLATION ADJUSTED TOTAL RETAIL SALES UP 1.2% FOR YEAR

Source: U.S. Census - Retail Monthly Trade / IHL Group



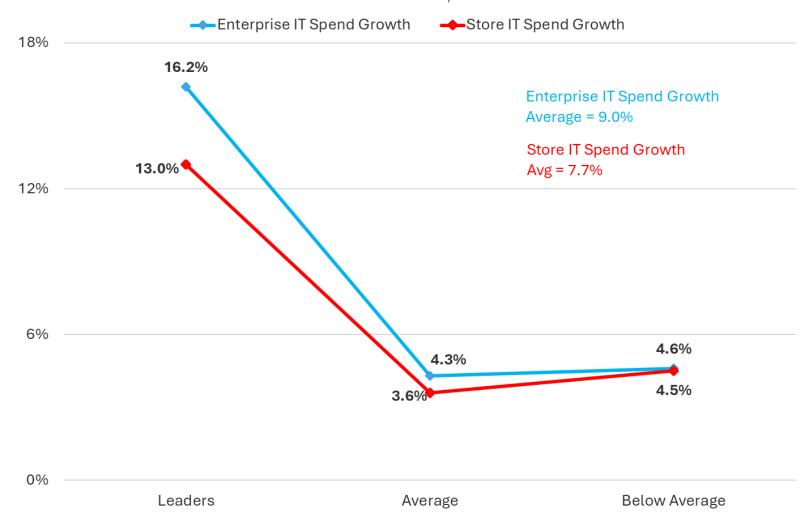
HARD DATA, SMART DECISIONS

# Bottom Line Retailers must do more with less



#### Leaders Lead in IT Spend Growth

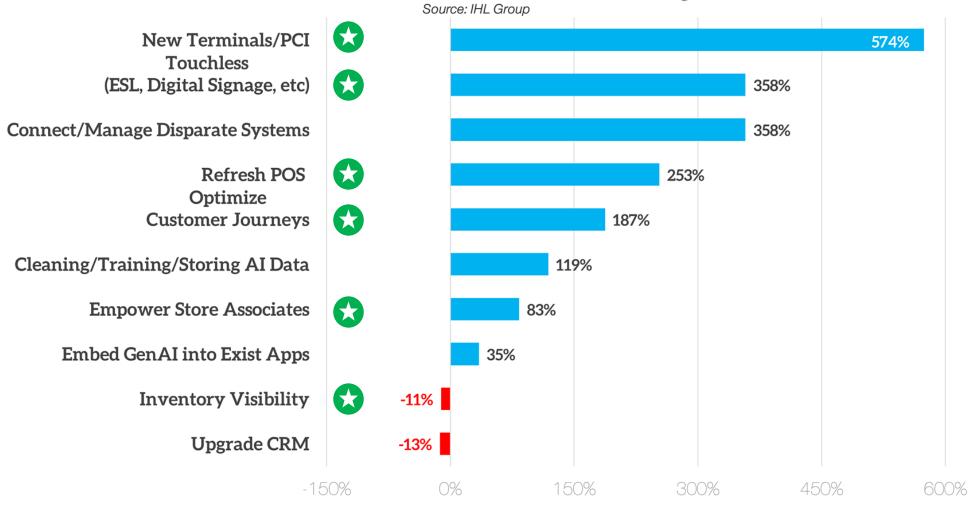
Source: IHL Group





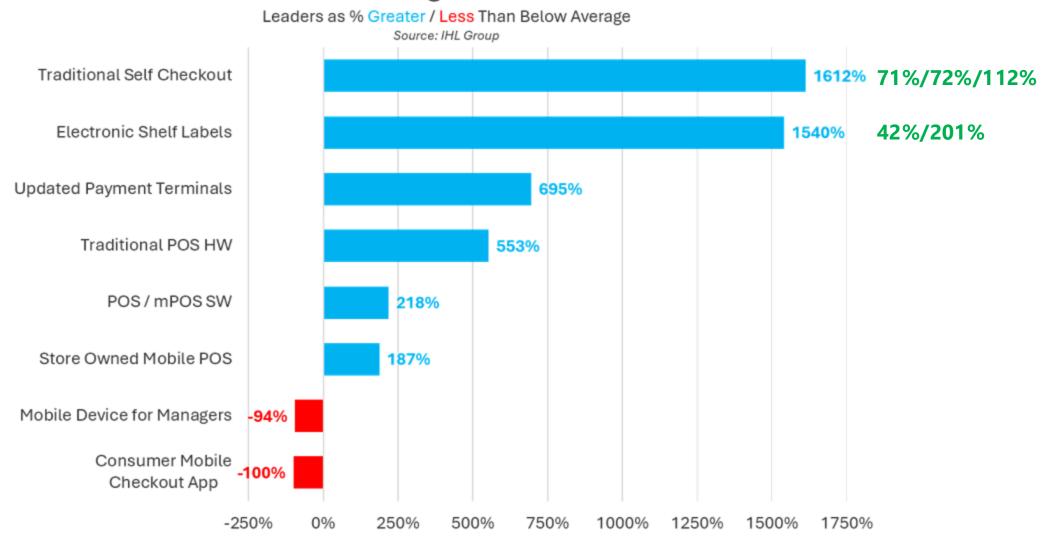
#### 2024 Tech Priorities

Leaders as % Greater / Less than Below Average





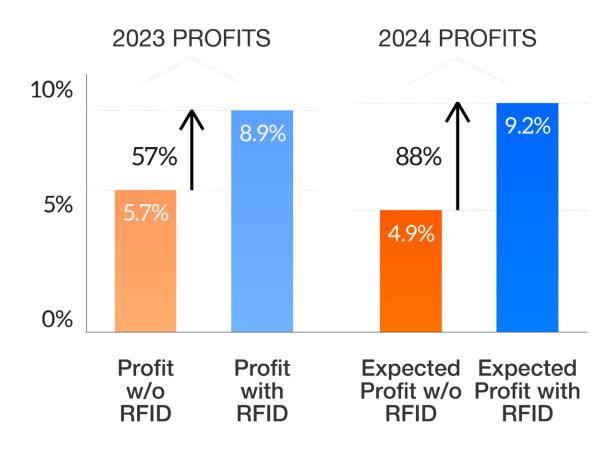
#### Store Technologies - Current Use





## Higher Profit Expectations with RFID

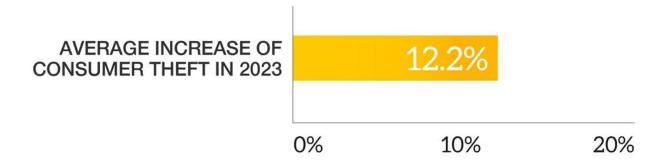
Source: IHL Group





#### Rise in Consumer Theft

Source: IHL Group



Those using facial recognition saw lower consumer theft growth in 2023.

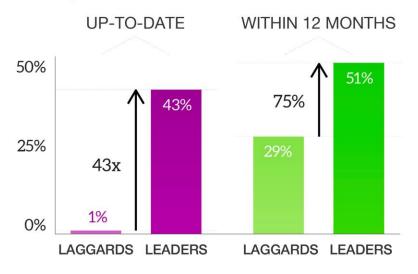


### Seeing Higher Profit Growth with Computer Vision

Source: IHL Group

#### 2023 PROFIT WINNERS

43x more likely to use Computer Vision and
75% more likely to be planning to invest within
next 12 months than below average
performers









# Some Quick Level Set – Key Terms

- AI/ML heavy training, specific algorithms output specific to algorithm
- Generative AI Trained on data sets, generates new content
- > Artificial General Intelligence (AGI) acts human future
- LLM Large Language Models (ChatGPT, Bard)
- Multimodal Does Language/Graphics or combinations
- LAM Large Action Models
- Imitation AI watches and imitates/recreates (writes it's own code)
- NPU Neural Processing Unit Required for Onsite processing, designed for GenAl



### **Power of AI on Retail Performance**

Source: IHL Group/RIS News Retail Transformation Study Initial Results

## How much higher growth for those using AI/ML Today

Sales Growth 2023 2.3x

Profit Growth 2023 2.5x

2024 Sales Growth 2.4x 2024 Profit Growth 2.9x

**Average performance over 11 different solution areas:** Forecasting, Order Management, Order Fulfillment, Supply Chain/WHS Management, Merchandise Allocation, Pricing/Promotions, BI/Analytics, Loss Prevention, Sales & Mktg, HR/WFM/App Dev/Customer Service, Other

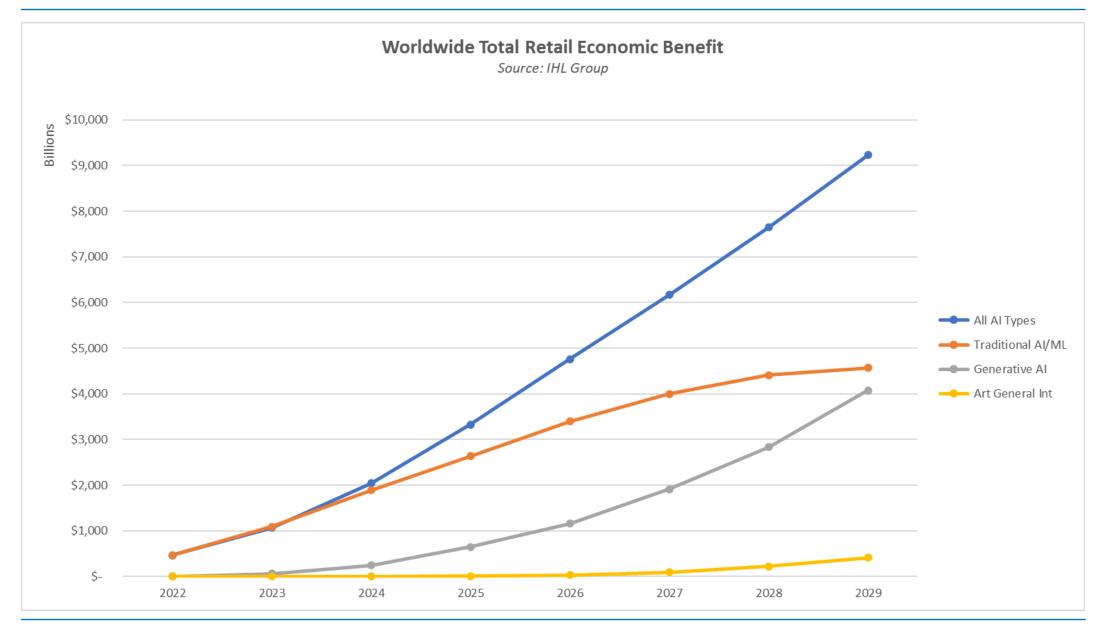


### Worldwide Retail AI Economic Impact Through 2029

Source: IHL Group









# **Key Construction/Design Impacts**

- Site Selection and Market Analysis
- Generative Design
- > Project Management
- Energy Management
- Quality Control
- Security and Surveillance
- > Robotics/Intelligent Kitchens/Fulfillment
- Predictive Maintenance



# Financial Impact Opportunity – North America

Retailer/Restaurant - AI Technology Impact Only thru 2029

- Real Estate \$14.6b
  - > Site Selection/Analysis/Contracts/Management
  - Generative Design
- Infrastructure / Stores ~ \$550b
  - Energy Management Design/Operations
  - Security and Surveillance Loss Prevention/Mitigation
  - > Robotics/Intelligent Kitchens/Fulfillment
  - Predictive Maintenance
  - Network Design (Fixed, Wireless, WAN/LAN, Antivirus
  - Sensors/IoT Lighting/Refrigeration/Electronics





# **Power Needs**

#### **Assessing Power Needs**

It is important to assess the power needs of your store before implementing new retail technologies. This includes evaluating the current electrical system, identifying areas of improvement, and estimating future power requirements.

#### **Backup Power**

Retail stores should have a backup power system in place to ensure continuity in case of power outages. This includes backup generators, uninterruptible power supplies (UPS), and surge protectors.





**TECH** 

# Generative Al requires massive amounts of power and water, and the aging U.S. grid can't handle the load

PUBLISHED SUN, JUL 28 2024 9:00 AM EDT

# Data Centers Now Need a Reactor's Worth of Power, Dominion Says

(Bloomberg) -- Data center developers in Northern Virginia are asking utility Dominion Energy Inc. for as much power as several nuclear reactors can generate, in



# Google and Microsoft now consume more electricity than 100+ countries

In 2023, the two tech companies both consumed 24 TWh of electricity, more than the entire country of Iceland consumed.

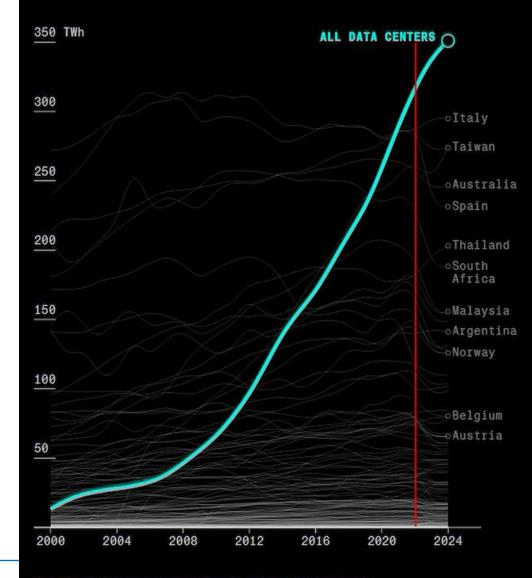
Electricity consumption (TWh) Nigeria Ireland Serbia Ecuador Slovakia Libya 24 Google Microsoft 24 Azerbaijan 24 Jordan 19 Iceland Ghana Dominican Republic Tunisia

Chart: Michael Thomas • Source: EIA Monthly Energy Review / Company reports • Created with Datawrapper



# Altogether, data centers use more electricity than most countries

Only 16 nations, including the US and China, consume more



Sources: Bloomberg analysis of BloombergNEF and DC Byte data

Note: Data center energy consumption through Q1 2024. National energy consumption levels are actual through 2022 and projected for 2023 and 2024.

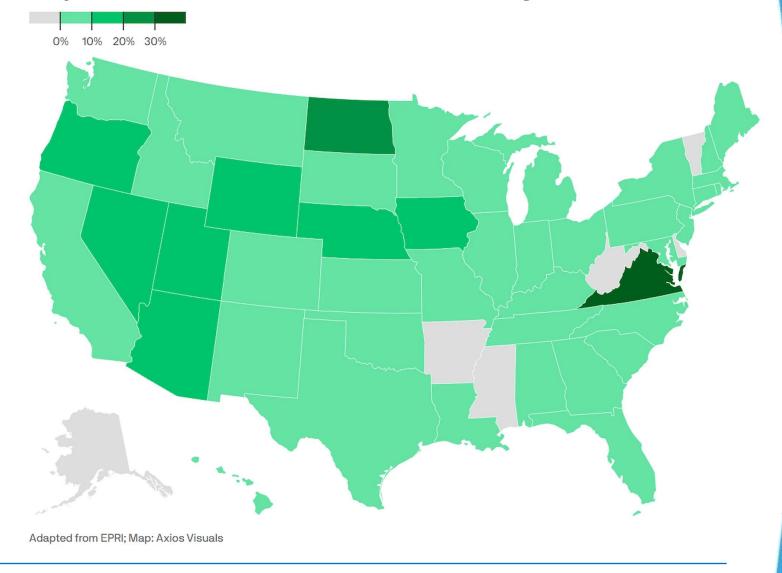




#### **xAl – Latest Data Center**

- > 100 Megawatts
- > Enough to Power 17,300 homes
- > 1/5<sup>th</sup> of all data centers worth of power in Paris

#### Projected data center share of 2030 electricity use





# What is the power plan?





# **Heat and Airflow**





## **Water Hungry**

- At datacenter alone
  - 225 ChatGPT queries require 1 gallon of water to cool
    - > August 2023 Over 60million queries a day
  - > By 2027, annual data center water consumption is 1/2 UK
- At the local level
  - Desire is to move the processing local
  - Edge Servers, IoT equipment
  - Must plan for cooling, heat removal not just of production equipment
    - Removing heat, maintaining security, protecting from grease, spills



# **Networking Needs**





# If you build it, they will come

- > Two technologies that will always be used
  - Bandwidth
  - Data Storage
- > LAN/WAN
  - More bandwidth WAN fixed and 5G
    - **▶** Winners 36x more likely to be using 5G, Growing 3x faster
  - LAN Wireless speeds and data processing
    - > RFID/Computervision, IoT, AI on the Edge




# **Networking Needs**

- Speed
  - Speed and latency
  - Drive Thru AI processing speed, network speed
- Redundancy AI is more network reliant
- Reduce interference
- Conduit, Wireless



# **Design for Support**





# **Support**

- > Production Line Equipment
- Technology Access/Upgrades
  - IoT for Preventative Maintenance
  - Self-Healing or Self-Diagnosing Technologies
  - > If dispatched, lowering time onsite
    - Adequate access, lighting, additional power
  - Support is HUGE area of leakage for IT budgets for retailers
    - Bad design is big part of this
      - Product Design
      - Process Design



# Design for Production vs Customer Experience



#### **Importance of Production vs Hospitality Ratio**

Designing stores with production vs. hospitality ratio in mind is crucial for providing a high-quality customer experience while also ensuring that systems are efficient and productive.

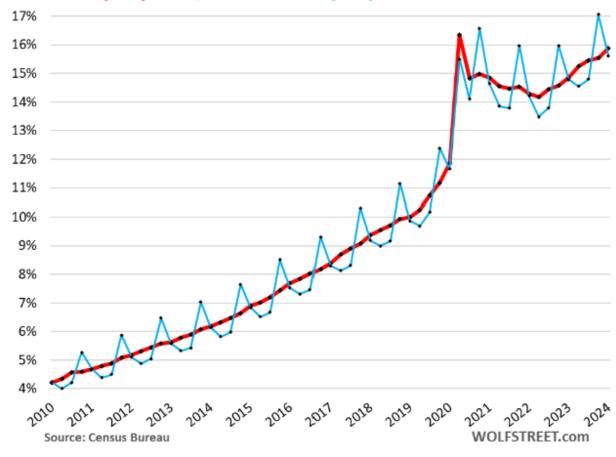
#### **Efficiency**

An efficient design for production vs. hospitality ratio can help reduce costs and increase productivity, allowing you to better manage inventory, staff, and other resources.



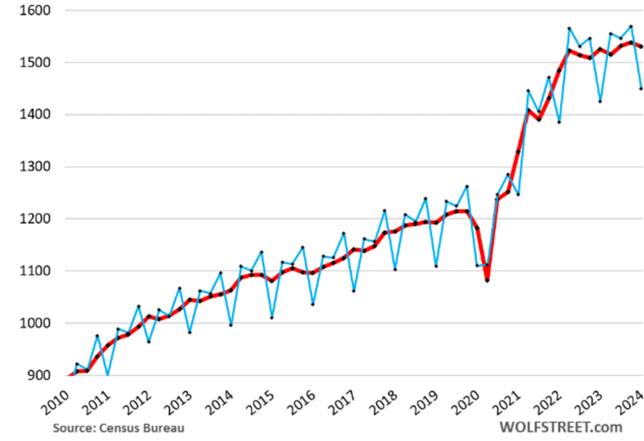
#### **Ecommerce as % of Retail Trade**

#### Seasonally Adjusted, Not Seasonally Adjusted



#### Retail Trade without Ecommerce Sales, Billion \$, Quarterly

Seasonally Adjusted, Not Seasonally Adjusted





# 42% of consumers plan to use BOPIS to avoid additional shipping & delivery fees.

Source: Sensormatic

# **Optimized for E-commerce Meets Store**

#### **Dedicated Pickup AND Returns Areas**

Design your stores to provide a seamless and unified customer experience across all channels, including in-store, online, and mobile.

#### More space for inventory/storage – if Retail

Optimize your inventory management to meet the needs of both instore and online customers. Consider implementing a unified inventory system that allows you to manage inventory across all sales channels.

#### **Communications Technologies – Walkie Talkie/Headset**

52% of chain retailers will leverage Wireless Communications for associates for pickup. 25% higher customer service rating when used.





# More Customer Friendly Anti-Theft Design

Losses to Retail Theft (consumer & employee) in North America, 2024:

\$118.7 Billion

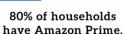
Source: IHL Group

Retailers and restaurants also losing over \$20b in sales due to merchandise being locked up and consumers simply leaving.



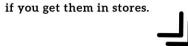
# 13-22% of Retail Revenue comes from Impulse







71%
Members spend 30-71%
more on impulse purchases







Source: IHL Group



members experiencing up to 55% more stockouts.



**2.5-3** 

Customers will give up on your store after 2.5-3 stockout experiences.



**73%** 

Upon stockouts, Prime members are 73% more likely to purchase on phone from competitors.





# Generative Al Tools for Design and Project Management

- > Re-Imagine Home
- Palazzo
- Paintit.Al
- Architect Render
- Virtual Staging AI
- VizualizeAl

- > AITWO.CO
- RoomGPT
- Leiga
- BrainSoup
- TimeHero



# Revolutionizing Retail and Hospitality:

Construction's Role in the Tech-Driven Future

**Greg Buzek** 

President – IHL Group greg@ihlservices.com

